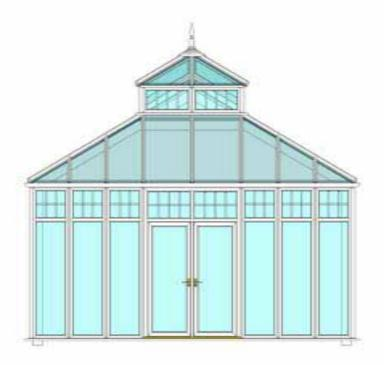


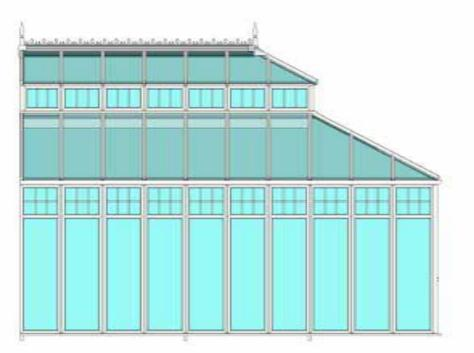
# BLUE DIAMOND<sup>™</sup> CONSERVATORIES

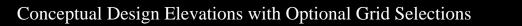


ANOTHER QUALITY INSTALLATION FROM BLUE DIAMOND CONSERVATORIES

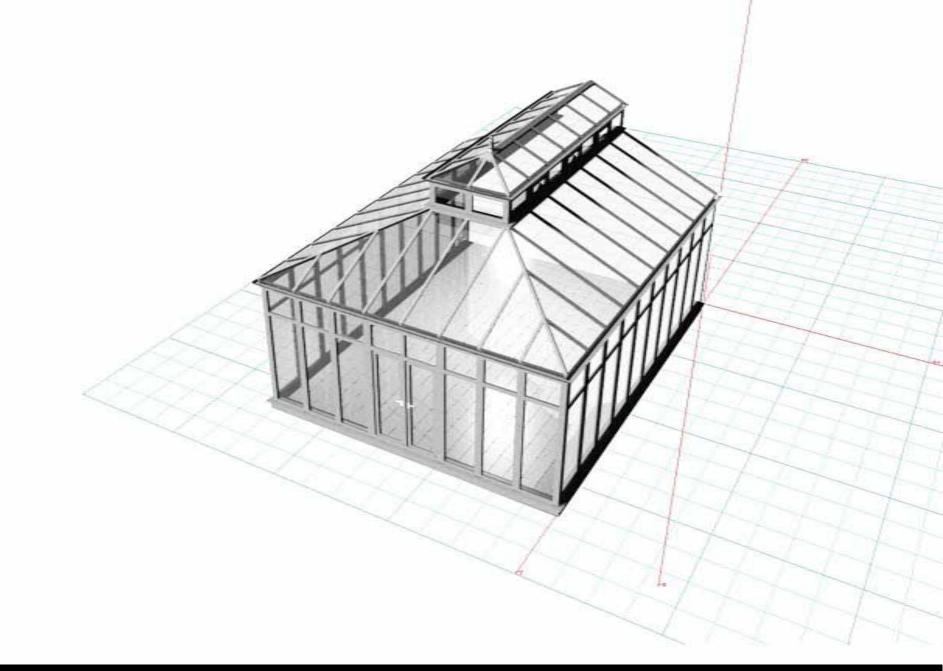
## Selected design: Edwardian with additional Lantern roof











3d Model Creation to Assist in Client's Decision Making





Existing Photograph of Client Home






3d Visualization of Design Concept





Prepared Base by Client's Own Nominated General Contractor





Sill in position + Concrete Piers to support Portal Frame legs





Commencement of Structural Portal Frame Installation





Continuation of Structural Portal Frame Installation





Commencement of Side Fenestration Erection





Side Fenestration with Integrated Structural Mullion Supports





Continuation of Side fenestration Erection





Completion of Side Fenestration





Construction of Lantern Roof and Installation of Lower Roof Glazing Bars

BLUE DIAMOND CONSERVATORIES



Completion of Lower Roof Glazing Bars





Construction of Lantern Side Fenestration & Flashing





Installation of Lantern Roof Glazing Bars





Completion of Lantern Roof





Picture Shows: Portal Frame Leg secured with Anchor Bolts to Concrete Piers





Commencement of Glazing in Lantern Roof





Installation of Glazing in Lantern Roof

### BLUE DIAMOND CONSERVATORIES



Installation of Roof Capping w/Optional Ridge Cresting and Finials

#### BLUE DIAMOND<sup>\*\*</sup> CONSERVATORIES



Installation of Main Roof Glazing





Main Roof Glazing Complete





Glazing of Side Fenestration

#### BLUE DIAMOND CONSERVATORIES



Flashing Ensures Weather-tight Seal between Existing Building & New Conservatory

#### BLUE DIAMOND CONSERVATORIES



Glazing Complete with Temporary Protective Glass Film





Optional Rain and Temperature Sensor Controller for Motorized Roof Vents

BLUE DIAMOND CONSERVATORIES



Optional Motorized Roof Vents w/Fixed Bug Screens





Clean up of Conservatory & Work site - Installation of French Door Retractable Bug Screens BLUE DIAMOND



Completed Conservatory Exterior





Client's Own Installation of Decorative Fans onto Portal Frame Structure





Additional View of Fan Installation and Motorized Lantern Vents

BLUE DIAMOND CONSERVATORIES



Completed Conservatory Installation





Completed Conservatory Installation











BLUE DIAMOND CONSERVATORIES

21

FFR

a vet

# **Client Testimonial**

January 24, 2008

Dear Andrew,

We did a search on the internet to find someone who could build the conservatory we were dreaming about. We were looking to replace the existing wooden conservatory, which was built by the previous owner, with the room you would eventually design. Blue Diamond Conservatories had a very informative web page to start our research. After initial research online, we set up an interview with you. From day one we were impressed with the information and knowledge that was presented about Blue Diamond Conservatories.

Our old design was an octagon; we were looking for more usable space. With your suggestions of squaring corners and adding some additional square footage, we came up with the room of our dreams. All aspects from ordering to delivery, set-up and take-over of our room were done with professionalism and accuracy. We have used the room for three months now, during the coldest months of the year, and the payoff of the high efficiency glass is very evident. We appreciate all that Blue Diamond has done for our family and we will continue to Star gaze in the evenings and watch the Snow during the days.

Sincerely,

Mr. & Mrs. D. - Pennsylvania



# BLUE DIAMOND<sup>™</sup> CONSERVATORIES



ANOTHER QUALITY INSTALLATION FROM BLUE DIAMOND CONSERVATORIES